


Finish Strong 2.0

Active Engagement: Strategies for Success

Virtual Professional Development



Active Engagement: Strategies for Success

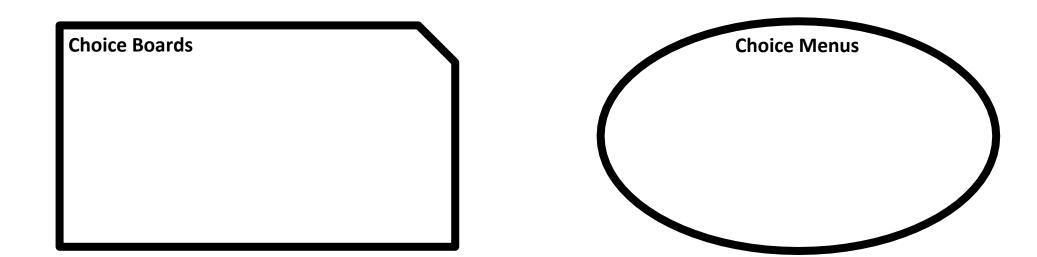


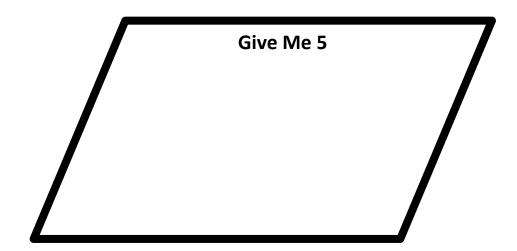
Define the following:	
Actively engaged:	
Not engaged:	
Actively disengaged:	

Let them TALK!	Have FUN with it!	Get them MOVING!
Research and create a list of no fewer than 5 discussion protocols you can use to provide structure to conversations in class. Be sure they are age appropriate.	Research "Gamification" and badge systems. Create 4 badges you could use to motivate your students and describe how you will use them in your classroom.	Watch a video on whole brain teaching. Jot down 3 things you learned and what you will try in your classroom. Whole Brain Movement
Create a "Top 10" list of ways you can group or pair students for cooperative learning.	Spend time exploring technology/games you can use in your classroom to engage your students in learning and reviewing content.	Create an activity using movement to teach vocabulary or a concept to your class.

Topic:	This OR That Activity	
□ Let them TALK!□ Have FUN with it!□ Get them MOVING!		
Activity Option:		

Providing Choice





Time to Reflect

Knowing the benefits of actively engaging students, what are some strategies you plan to use to increase engagement techniques in your practice?

In what ways could you incorporate more physical movement in your teaching?

In what ways do you monitor who is engaged in classroom discussion?

Session Takeaways